

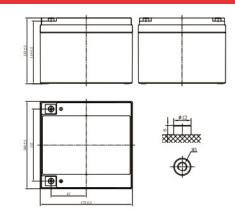
FORZAPLUS

Specifications

35 N 10 10 10 10 10 10 10 10 10 10 10 10 10		_
Rated Voltage		12V
Nominal Capacity	26.0Ah	(C ₂₀ ,1.75V/cell)
Dimension	Length Width Container Height Total Height	166±2mm (6.54 inches) 175±2mm (6.93 inches) 125±2mm (4.92 inches) 125±2mm (4.92 inches)
Approx Weight		7.8 Kg (17.2 lbs)
Terminal		M5
Container Material		ABS
Rated Capacity (25°C)	26.0 Ah 24.6 Ah 21.9 Ah 19.1 Ah 16.0 Ah	(20hr,1.30A,1.75V/cell) (10hr,2.46A,1.75V/cell) (5hr,4.37A,1.75V/cell) (3hr,6.38A,1.75V/cell) (1hr,16.0A,1.60V/cell)
Max. Discharge Current		390A (5s)
Internal Resistance (25°C)		Approx 14mΩ
Operating Temp.Range	Discharge Charge Storage	-15 ~ 50°C (5 ~ 122°F) -20 ~ 40°C (-4 ~ 104°F) -15 ~ 40°C (5 ~ 104°F)
Nominal Operating Temp. Range		25±3°C (77±5°F)
Cycle Use	Initial Charging Current le 14.4V~15.0V at 25° C(77°	ess than 7.8A. Voltage F)Temp. Coefficient -30mV/°C
Standby Use	Initial Charging Current le 13.5V~13.8V at 25° C(77°	ess than 7.8A. Voltage F)Temp. Coefficient -20mV/°C
Effect of temp. to Capacity	40°C (104°F) 25°C (77°F) 0°C (32°F)	103% 100% 86%
Self Discharge		stored for up to 6 months eshening charge is required. e time interval will be shorter.



Layout



Constant Current Discharge (Amperes) at 25 C (77F)																
F.V/Time	5min	10min	15min	20min	30min	45min	1h	1.5h	2h	3h	4h	5h	6h	8h	10h	20h
1.85V/cell	69.9	51.1	38.8	33.1	24.8	18.2	14.5	10.8	8.56	6.18	4.92	4.25	3.64	2.87	2.40	1.27
1.80V/cell	75.1	54.2	40.7	34.4	25.6	18.7	14.8	11.0	8.72	6.28	5.00	4.31	3.70	2.91	2.44	1.29
1.75V/cell	79.2	56.3	42.0	35.3	26.2	19.1	15.1	11.2	8.88	6.38	5.06	4.37	3.74	2.94	2.46	1.30
1.70V/cell	82.9	58.6	43.4	36.4	26.9	19.5	15.4	11.4	9.01	6.47	5.13	4.43	3.78	2.97	2.48	1.31
1.67V/cell	85.8	60.3	44.5	37.1	27.4	19.8	15.6	11.6	9.11	6.54	5.18	4.46	3.82	2.99	2.50	1.32
1.60V/cell	91.0	62.8	46.0	38.2	28.1	20.3	16.0	11.8	9.29	6.66	5.27	4.54	3.87	3.04	2.53	1.34

Constant Power Discharge (Watts/cell) at 25 C (77F)																
F.V/Time	5min	10min	15min	20min	30min	45min	1h	1.5h	2h	3h	4h	5h	6h	8h	10h	20h
1.85V/cell	132.2	97.3	74.2	63.7	47.9	35.2	28.2	21.1	16.8	12.1	9.70	8.39	7.20	5.68	4.77	2.54
1.80V/cell	140.8	102.4	77.4	65.9	49.2	36.1	28.8	21.4	17.0	12.3	9.82	8.50	7.30	5.76	4.84	2.57
1.75V/cell	146.7	105.7	79.5	67.3	50.3	36.7	29.2	21.8	17.3	12.5	9.94	8.60	7.38	5.82	4.88	2.60
1.70V/cell	152.1	109.2	81.7	68.9	51.3	37.4	29.7	22.1	17.5	12.6	10.1	8.70	7.45	5.87	4.93	2.62
1.67V/cell	156.1	111.7	83.4	70.2	52.1	37.9	30.1	22.3	17.7	12.8	10.1	8.76	7.52	5.92	4.96	2.64
1.60V/cell	162.4	114.9	85.7	71.9	53.2	38.6	30.6	22.7	18.0	13.0	10.3	8.88	7.61	5.99	5.02	2.67

FORZAPLUS

Applications

- · All purpose
- Uninterruptable Power Supply (UPS)
- Electric Power System (EPS)
- · Emergency backup power supply
- · Alarm and security system
- · Communication power supply
- · DC power supply
- · Auto control system

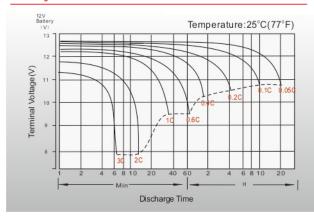
General features

- 5 years design life(25℃)
- Special exhaust structure and sealing technology, safe and reliable, flexible installation, convenient maintenance
- PbCaSn alloy for plate grids: less gassing, less self-discharging
- High quality AGM separator: extend cycle life and prevent micro short circuit
- · High purity raw material: ensure low self discharge rate

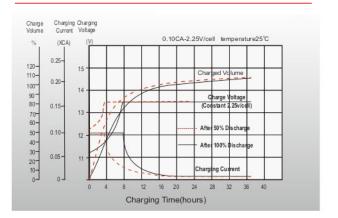
Standards

- Compliance with IEC 60896 standards, EU Battery Directive
- · UL, CE Certified
- Manufactured in Leoch®IATF16949, ISO45001,ISO 9001 and ISO 14001 certified production facilities

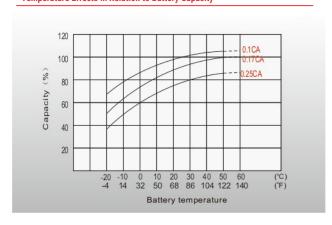
Discharge Characteristics



Float Charging Characteristics



Temperature Effects in Relation to Battery Capacity



Effect of Temperature on Long Term Float Life

