

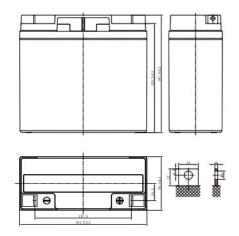
FORZAPLUS

Specifications

Rated Voltage		12V
Nominal Capacity	18.0Ah	(C ₂₀ ,1.75V/cell)
Dimension	Length Width Container Height Total Height	181.5±2mm (7.14 inches) 76.5±1mm (3.01 inches) 167.5±2mm (6.59 inches) 167.5±2mm (6.59 inches)
Approx Weight		5.35 Kg (11.8 lbs)
Terminal		Т3
Container Material		ABS
Rated Capacity (25°C)	18.0 Ah 17.0 Ah 15.5 Ah 13.8 Ah 11.8 Ah	(20hr,0.900A,1.75V/cell) (10hr,1.70A,1.75V/cell) (5hr,3.10A,1.75V/cell) (3hr,4.59A,1.75V/cell) (1hr,11.8A,1.60V/cell)
Max. Discharge Current		270A (5s)
Internal Resistance (25°C)		Approx 16mΩ
Operating Temp.Range	Discharge Charge Storage	-15 ~ 50°C (5 ~ 122°F) -20 ~ 40°C (-4 ~ 104°F) -15 ~ 40°C (5 ~ 104°F)
Nominal Operating Temp. Range		25±3°C (77±5°F)
Cycle Use	Initial Charging Current I 14.4V~15.0V at 25° C(77°	ess than 5.4A. Voltage °F)Temp. Coefficient -30mV/°C
Standby Use	Initial Charging Current I 13.5V~13.8V at 25° C(77°	ess than 5.4A. Voltage °F)Temp. Coefficient -20mV/°C
Effect of temp. to Capacity	40°C (104°F) 25°C (77°F) 0°C (32°F)	103% 100% 86%
Self Discharge		e stored for up to 6 months reshening charge is required. he time interval will be shorter.



Layout



Constant Current Discharge (Amperes) at 25 C (77F)																
F.V/Time	5min	10min	15min	20min	30min	45min	1h	1.5h	2h	3h	4h	5h	6h	8h	10h	20h
1.85V/cell	54.7	37.5	29.2	24.0	17.9	13.1	10.7	7.84	6.16	4.45	3.54	3.02	2.58	2.03	1.66	0.880
1.80V/cell	58.9	39.8	30.6	25.0	18.4	13.4	11.0	8.00	6.28	4.52	3.59	3.06	2.62	2.06	1.69	0.890
1.75V/cell	62.0	41.4	31.7	25.7	18.9	13.7	11.2	8.15	6.39	4.59	3.64	3.10	2.65	2.09	1.70	0.900
1.70V/cell	64.9	43.0	32.7	26.4	19.4	14.0	11.4	8.29	6.48	4.66	3.69	3.14	2.68	2.11	1.72	0.907
1.67V/cell	67.2	44.2	33.5	27.0	19.7	14.2	11.6	8.40	6.56	4.70	3.73	3.17	2.71	2.12	1.73	0.914
1.60\//ooll	71.2	46.1	24.7	27.0	20.2	146	11 0	0 50	6.60	4.70	2.70	2 22	2.75	2.15	1 75	0.024

Constant Power Discharge (Watts/cell) at 25 C (77F)																
F.V/Time	5min	10min	15min	20min	30min	45min	1h	1.5h	2h	3h	4h	5h	6h	8h	10h	20h
1.85V/cell	103.5	71.4	55.9	46.3	34.6	25.4	20.8	15.3	12.1	8.74	6.98	5.95	5.11	4.03	3.31	1.76
1.80V/cell	110.3	75.2	58.3	47.9	35.5	25.9	21.3	15.6	12.3	8.87	7.07	6.03	5.18	4.09	3.35	1.78
1.75V/cell	114.9	77.6	59.9	48.9	36.2	26.4	21.6	15.8	12.4	8.98	7.16	6.10	5.23	4.13	3.38	1.80
1.70V/cell	119.2	80.2	61.5	50.1	37.0	26.9	21.9	16.1	12.6	9.10	7.24	6.17	5.29	4.17	3.41	1.81
1.67V/cell	122.3	82.0	62.8	51.0	37.5	27.3	22.2	16.2	12.7	9.18	7.30	6.22	5.33	4.20	3.43	1.83
1.60V/cell	127.2	84.4	64.5	52.3	38.4	27.8	22.6	16.5	12.9	9.32	7.41	6.30	5.40	4.25	3.47	1.85

FORZAPLUS

Applications

- · All purpose
- Uninterruptable Power Supply (UPS)
- Electric Power System (EPS)
- · Emergency backup power supply
- · Alarm and security system
- · Communication power supply
- · DC power supply
- · Auto control system

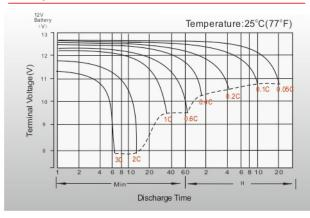
General features

- 5 years design life(25℃)
- Special exhaust structure and sealing technology, safe and reliable, flexible installation, convenient maintenance
- PbCaSn alloy for plate grids: less gassing, less self-discharging
- High quality AGM separator: extend cycle life and prevent micro short circuit
- · High purity raw material: ensure low self discharge rate

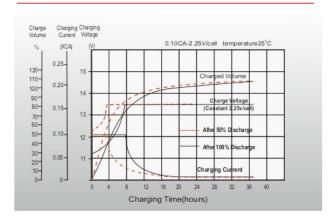
Standards

- Compliance with IEC 60896 standards, EU Battery Directive
- · UL, CE Certified
- Manufactured in Leoch®IATF16949, ISO45001,ISO 9001 and ISO 14001 certified production facilities

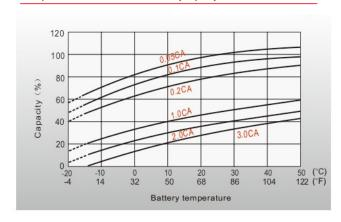
Discharge Characteristics



Float Charging Characteristics



Temperature Effects in Relation to Battery Capacity



Effect of Temperature on Long Term Float Life

